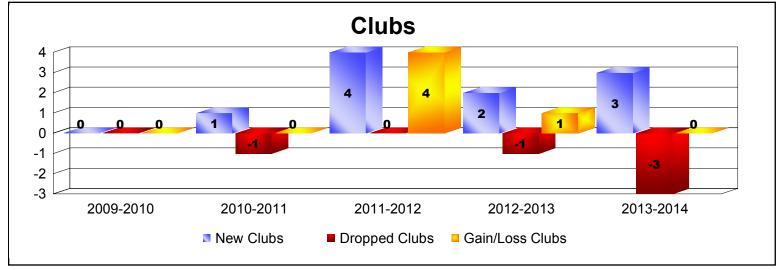
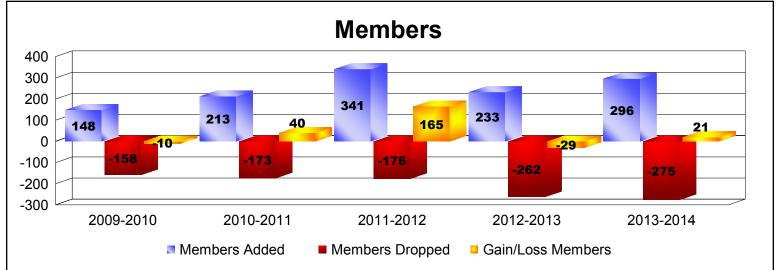
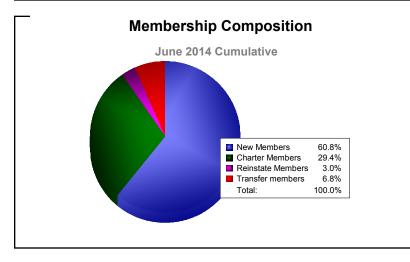
District D 4

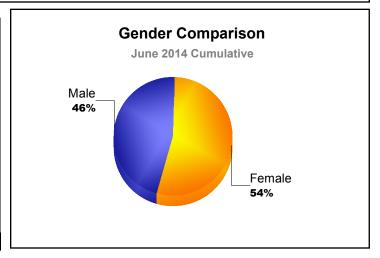
As of June 2014 Cumulative

Year	New Clubs	Dropped Clubs	Gain/ Loss Clubs	New Members	Charter Members	Reinstate Members	Transfer Members	Total Member Added	Total Members Dropped	Gain/ Loss Members
2009-2010	0	0	0	137	0	8	3	148	-158	-10
2010-2011	1	-1	0	177	21	8	7	213	-173	40
2011-2012	4	0	4	224	102	11	4	341	-176	165
2012-2013	2	-1	1	149	73	7	4	233	-262	-29
2013-2014	3	-3	0	180	87	9	20	296	-275	21
Average	2	-1	1	173	57	9	8	246	-209	37









MBR0065 Page 1 of 1 9/2/2014 12:29:07PM